ChemComm

Chemical Communications

www.rsc.org/chemcomm

RSC Publishing is a not-for-profit publisher and a division of the Royal Society of Chemistry. Any surplus made is used to support charitable activities aimed at advancing the chemical sciences. Full details are available from www.rsc.org


IN THIS ISSUE

ISSN 1359-7345 CODEN CHCOFS (40) 4845-5040 (2008)



Cover

See Chunhai Fan et al., pp. 4885-4887. A novel gold nanoprobe for the rapid detection of environmentally toxic Hg^{2+} in a power-free microfluidic device with the naked eye. Image reproduced by permission of Shijiang He, Di Li, Changfeng Zhu, Shiping Song, Lihua Wang, Yitao Long and Chunhai Fan from Chem. Commun., 2008, 4885.



Inside cover

See Itamar Willner et al., pp. 4888-4890. Bifunctional and trifunctional aptamer units act as glues for the synthesis of linear or branched nanowires consisting of thrombin. Image reproduced by permission of Yossi Weizmann, Adam B. Braunschweig, Ofer I. Wilner, Zoya Cheglakov and Itamar Willner from Chem. Commun., 2008, 4888.

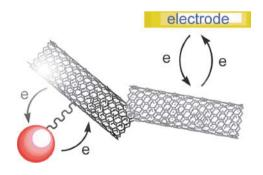
FEATURE ARTICLES

4867

Electron transfer in pristine and functionalised single-walled carbon nanotubes

Matteo Iurlo, Demis Paolucci, Massimo Marcaccio and Francesco Paolucci*

Electron transfer has always played a special role in carbon nanotubes science and technology: from advanced electrochemical devices, to molecular-sized electrodes and photofunctional nanosystems in efficient light energy conversion devices.

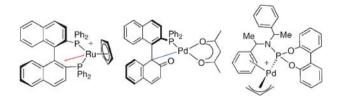


4875

Phosphorus-olefin chelation in coordinated atropisomeric chiral auxiliaries

Paul S. Pregosin

The atropisomeric chelating auxiliaries MeO-Biphep, Binap, MOP and selected monodentate phosphoramidite type ligands are all capable of using differing aromatic fragments as donors to stabilize coordinatively unsaturated 14- or 16-electron species via π-olefin or M-C σ-bonds.



FDITORIAL STAFF

Editor

Sarah Thomas

Deputy editor

Kathryn Sear

Assistant editors

Mary Badcock, Michael Brown, Rachel Cooper, Philippa Ross, Emma Shiells, Joanne Thomson

Publishing assistants

Rachel Blakeburn, Jackie Cockrill

Team leader, Informatics

Caroline Moore

Technical editors

Nicola Convine, Bailey Fallon, Celia Gitterman, Alan Holder, Laura Howes, Sandra Jones, David Parker

Administration coordinator

Sonya Spring

Administration assistants

Delailah Cromack, Kirsty Lunnon, Julie Thompson

Publisher

Janet Miles

Chemical Communications (print: ISSN 1359-7345; electronic: ISSN 1364-548X) is published 48 times a year by the Royal Society of Chemistry, Thomas Graham House, Science Park, Milton Road, Cambridge, UK CB4 0WF. All orders, with cheques made payable to the Royal Society of Chemistry, should be sent to RSC Distribution Services, c/o Portland Customer Services, Commerce Way, Colchester, Essex, UK CO2 8HP. Tel +44 (0)1206 226050; E-mail sales@rscdistribution.org

2008 Annual (print + electronic) subscription price: £1951; US\$3882. 2008 Annual (electronic) subscription price: £1756; US\$3494. Customers in Canada will be subject to a surcharge to cover GST. Customers in the EU subscribing to the electronic version only will be charged VAT. If you take an institutional subscription to any RSC journal you are entitled to free, site-wide web access to that journal. You can arrange access via Internet Protocol (IP) address at www.rsc.org/ip. Customers should make payments by cheque in sterling payable on a UK clearing bank or in US dollars payable on a US clearing bank. Periodicals postage paid at Rahway, NJ, USA and at additional mailing offices. Airfreight and mailing in the USA by Mercury Airfreight International Ltd., 365 Blair Road, Avenel, NJ 07001, USA. US Postmaster: send address changes to Chemical Communications, c/o Mercury Airfreight International Ltd., 365 Blair Road, Avenel, NJ 07001. All despatches outside the UK by Consolidated Airfreight. PRINTED IN THE UK

© The Royal Society of Chemistry, 2008. Apart from fair dealing for the purposes of research or private study for non-commercial purposes, or criticism or review, as permitted under the Copyright, Designs and Patents Act 1988 and the Copyright and Related Rights Regulations 2003, this publication may only be reproduced, stored or transmitted, in any form or by any means, with the prior permission in writing of the Publisher or in the case of reprographic reproduction in accordance with the terms of licences issued by the Copyright Licensing Agency in the UK. US copyright law is applicable to users in the USA. The Royal Society of Chemistry takes reasonable care in the preparation of this publication but does not accept liability for the consequences of any errors or omissions. Inclusion of an item in this publication does not imply endorsement by The Royal Society of Chemistry of the content of the original documents to which that item refers.

ChemComm

Chemical Communications

www.rsc.org/chemcomm

EDITORIAL BOARD

Chairman

Peter Kündig, Geneva, Switzerland Peter.Kundig@chiorg.unige.ch

Associate Editors

Michael Doyle, Maryland, USA chemcomm@umd.edu Jonathan L. Sessler, Austin, USA chemcommun@cm.utexas.edu T. Don Tilley, Berkeley, USA

chemcomm@berkeley.edu

Members

Penny Brothers, Auckland, New Zealand p.brothers@auckland.ac.nz Jillian M. Buriak, Edmonton, Canada jburiak@ualberta.ca P. Andrew Evans, Liverpool, UK andrew.evans@liverpool.ac.uk Ben L. Feringa, Groningen. The Netherlands feringa@chem.rug.nl David Haddleton, Warwick, UK D.M.Haddleton@warwick.ac.uk Mir Wais Hosseini, Strasbourg, France hosseini@chimie.u-strasbg.fr Nazario Martín, Madrid, Spain nazmar@quim.ucm.es Keiji Maruoka, Kyoto, Japan maruoka@kuchem.kyoto-u.ac.jp Ryong Ryoo, Taejon, Korea rryoo@kaist.ac.kr

Ferdi Schüth, Mülheim, Germany schueth@mpi-muelheim.mpg.de Nicholas J. Turner, Manchester, UK nicholas.turner@manchester.ac.uk

ADVISORY BOARD

Varinder Aggarwal, Bristol, UK Frank Allen, CCDC, Cambridge, UK Jerry L. Atwood, Columbia, USA Amit Basak, Kharagpur, India Dario Braga, Bologna, Italy Xiao-Ming Chen, Guangzhou, China Derrick Clive, Alberta, Canada Marcetta Darensbourg, College Station, USA Scott E. Denmark, Urbana, USA Kuiling Ding, Shanghai, China Shaojun Dong, Changchun, China Chris Easton, Canberra, Australia Gregory C. Fu, Cambridge, USA Tohru Fukuyama, Tokyo, Japan Alois Fürstner, Mülheim, Germany Lutz Gade, Heidelberg, Germany Philip Gale, Southampton, UK George W. Gokel, St Louis, USA Trevor Hambley, Sydney, Australia Craig Hawker, Santa Barbara, USA Andrew B. Holmes, Melbourne, Australia Amir Hoveyda, Boston, USA Steven M. Howdle, Nottingham, UK Taeghwan Hyeon, Seoul, Korea Biao Jiang, Shanghai, China Karl Anker Jørgensen, Aarhus, Denmark Kimoon Kim, Pohang, Korea

Susumu Kitagawa, Kyoto, Japan Shu Kobayashi, Tokyo, Japan Jérôme Lacour, Geneva, Switzerland Teck-Peng Loh, Singapore Tien-Yau Luh, Taipei, Taiwan Doug MacFarlane, Monash, Australia David MacMillan, Princeton, USA Seth Marder, Atlanta, USA Ilan Marek, Haifa, Israel E. W. 'Bert' Meijer, Eindhoven, The Netherlands Achim Müller, Bielefeld, Germany Catherine Murphy, South Carolina, USA Atsuhiro Osuka, Kyoto, Japan lan Paterson, Cambridge, UK Maurizio Prato, Trieste, Italy C. N. R. Rao, Bangalore, India Christopher A. Reed, Riverside, USA Robin Rogers, Belfast, UK Michael Sailor, San Diego, USA Jonathan W. Steed, Durham, UK Zhong-Qun Tian, Xiamen, China Carsten Tschierske, Halle, Germany Herbert Waldmann, Dortmund, Germany Li-Jun Wan, Beijing, China Henry N. C. Wong, Hong Kong, China Eiji Yashima, Nagoya, Japan Xi Zhang, Beijing, China

Advertisement sales: Tel +44 (0) 1223 432246; Fax +44 (0) 1223 426017; E-mail advertising@rsc.org

⊕ The paper used in this publication meets the requirements of ANSI/NISO Z39.48–1992 (Permanence of Paper).

 Royal Society of Chemistry: Registered Charity No. 207890.

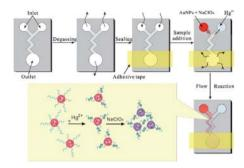
Authors may reproduce/republish portions of their published contribution without seeking permission from the RSC, provided that any such republication is accompanied by an acknowledgement in the form: (Original Citation)–Reproduced by permission of The Royal Society of Chemistry.



Design of a gold nanoprobe for rapid and portable mercury detection with the naked eye

Shijiang He, Di Li, Changfeng Zhu, Shiping Song,* Lihua Wang, Yitao Long and Chunhai Fan*

A novel gold nanoprobe for the rapid detection of environmentally toxic Hg^{2+} in a power-free microfluidic device with the naked eye.

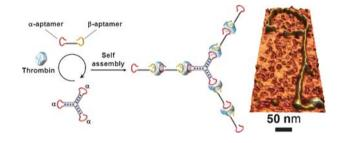




Supramolecular aptamer-thrombin linear and branched nanostructures

Yossi Weizmann, Adam B. Braunschweig, Ofer I. Wilner, Zoya Cheglakov and Itamar Willner*

 α and β conjugated bis-aptamers against thrombin act as bidentate "glue" for the self-assembly of thrombin nanowires. Mixing the bidentate aptamer with a tripodal tridentate α aptamer construct yields branched thrombin nanowire structures.



4891

Dynamic surface rearrangement and thermal stability of nitrogen functional groups on carbon nanotubes

Rosa Arrigo, Michael Hävecker, Robert Schlögl and Dang Sheng Su*

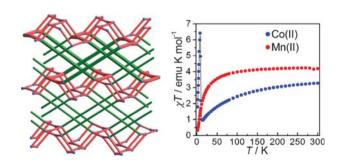
Dynamic surface rearrangement and thermal stability of N-functional groups on carbon nanotubes were studied by temperature-programmed XPS and MS. A link between the stability of the functional group and decomposition temperature has been established and a conversion into graphitic nitrogen was observed.

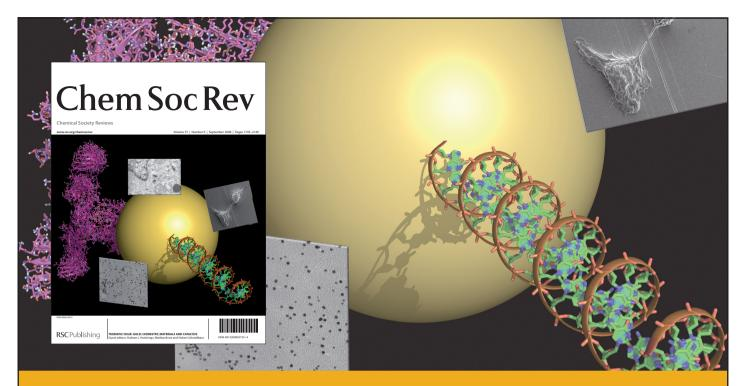


Isomorphous Co^{II} and Mn^{II} materials of tetrazolate-5-carboxylate with an unprecedented self-penetrating net and distinct magnetic behaviours

Qin-Xiang Jia, Yan-Qin Wang, Qi Yue, Qing-Lun Wang and En-Qing Gao*

The title compounds exhibit an unprecedented 3,4-connected self-penetrating 3D net; a combination of canted antiferromagnetism and metamagnetism was observed in the Co^{II} compound, whereas the Mn^{II} compound shows typical antiferromagnetic behaviours.





Gold: Chemistry, Materials and Catalysis theme issue

This collection of reviews sets out the state of the art with respect to gold catalysis, the synthesis and application of gold nanoparticles and gold chemistry. As such the issue takes a very broad approach to the topic, which has now become a hot topic in chemistry as a whole. We hope the reviews will inspire new discoveries and new researchers into this exciting field. The issue is timely as the field is expanding rapidly and hence these articles allow us to take stock of the great progress already achieved, as well as highlighting the remaining challenges.

Reviews include:

The relevance of shape and size of Au_{55} clusters Günter Schmid

The chemistry of gold as an anion Martin Jansen

Catalytically active gold on ordered titania supports

Mingshu Chen and D. Wayne Goodman

Biological applications of gold nanoparticlesRalph A. Sperling, Pilar Rivera Gil, Feng Zhang, Marco Zanella

and Wolfgang J. Parak

Shape control in gold nanoparticle synthesis

Marek Grzelczak, Jorge Pérez-Juste, Paul Mulvaney and Luis M. Liz-Marzán

The use of aurophilic and other metal–metal interactions as crystal engineering design elements to increase structural dimensionality Michael J. Katz, Ken Sakai and Daniel B. Leznoff

Supported gold nanoparticles as catalysts for organic reactionsAvelino Corma and Hermenegildo Garcia

Guest editor




Graham J Hutchings
Cardiff University

Guest editor



Matthias Brust University of Liverpool

Guest editor



Hubert Schmidbaur Technische Universität München

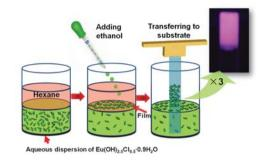
'Catalysis is reaching a golden age, as gold is finding many new applications as a catalyst for selective oxidations and hydrogenations. It is a really exciting time to be working in the field of catalysis'

78080

Oriented films of layered rare-earth hydroxide crystallites self-assembled at the hexane/water interface

Linfeng Hu, Renzhi Ma, Tadashi C. Ozawa, Fengxia Geng, Nobuo Iyi and Takayoshi Sasaki*

Layered rare-earth hydroxide crystallites trapped at the hexane/water interface could be transferred onto a substrate to produce an oriented monolayer film, exhibiting excellent anion-exchange and photoluminescence properties.



4900

A nanoparticle based chromogenic chemosensor for the simultaneous detection of multiple analytes

Narinder Singh, Ray C. Mulrooney, Navneet Kaur and John F. Callan*

Quantum Dot-Schiff base conjugate 2 displays selectivity for Cu²⁺ and Fe³⁺ enabling the simultaneous detection of these ions in semi-aqueous solution. In contrast, the Schiff base itself displayed no selectivity.

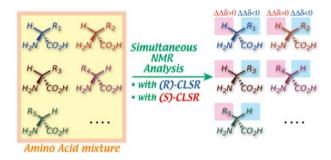


4903

Use of Sm(III)– $\{1,2$ -propanediamine-N,N,N',N'tetra(α,α-dideuterioacetate)} complex for NMR determination of absolute configuration of each α-amino acid in peptide hydrolysate mixtures

Kenji Omata,* Mika Fujioka, Kuninobu Kabuto and Yoichi Sasaki

Highly consistent correlation was observed between absolute configurations of α -amino acids in their mixture and the shifts induced by the Sm(III)-(pdta-d₈) in D₂O.

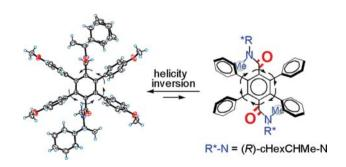


4906

Designed molecular propellers based on tetraarylterephthalamide and their chiroptical properties induced by biased helicity through transmission of point chirality

Ryo Katoono,* Hidetoshi Kawai, Kenshu Fujiwara and Takanori Suzuki*

Chiral sense of mobile helicity in propeller-shaped persubstituted benzenes are successfully controlled through transmission of point chiralities on the bis(tertiaryamide) moieties.





Integrative Biology

Quantitative biosciences from nano to macro



Integrative Biology provides a unique venue for elucidating biological processes, mechanisms and phenomena through quantitative enabling technologies at the convergence of biology with physics, chemistry, engineering, imaging and informatics.

With 12 issues published annually, *Integrative Biology* will contain a mix of research articles including Full papers, Reviews (Tutorial & Critical), and Perspectives. It will be supported by an international Editorial Board, chaired by Distinguished Scientist Dr Mina J Bissell of Lawrence Berkeley National Laboratory.

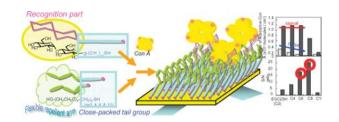
The current issue of *Integrative Biology* will be freely available to all readers via the website. Free institutional online access to all 2009 and 2010 content of the journal will be available following registration at www.rsc.org/ibiology_registration

Contact the Editor, Harp Minhas, at **ibiology@rsc.org** or visit the website for more details.

Recognition of lectin with a high signal to noise ratio: carbohydrate-tri(ethylene glycol)-alkanethiol co-adsorbed monolayer

Yukari Sato,* Kyoko Yoshioka, Mutsuo Tanaka, Teiichi Murakami, Miho Neide Ishida and Osamu Niwa

Lectin sensing interface with a high signal to noise ratio on an ultra thin mono molecular layer constructed with nano flexible barrier molecules and capturing Con A molecules.

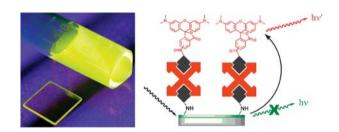


4912

Photostable and luminescent ZnO films: synthesis and application as fluorescence resonance energy transfer donors

Hsiao-hua Yu, Mark Kei Fong Wong, Emril Mohamed Ali and Jackie Y. Ying*

Photostable and luminescent ZnO films are effectively engineered from the corresponding nanocrystalline ZnO solutions, and they successfully demonstrated their capability as fluorescence resonance energy transfer (FRET) donors.

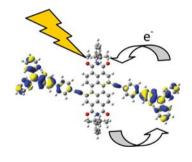


4915

Inter versus intra-molecular photoinduced charge separation in solid films of donor-acceptor molecules

Safa Shoaee, Mattias P. Eng, Zesheng An, Xuan Zhang, Stephen Barlow, Seth R. Marder* and James R. Durrant*

We report on photoinduced charge separation in solid films of two perylene diimides. Intramolecular charge separation and recombination is correlated with a reduction in the yield of long-lived, intermolecular charge-separated species.



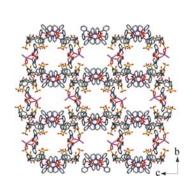
Solution versus film photochemistry

4918

Constructing channel structures based on the assembly of p-sulfonatocalix[4] arene nanocapsules and $[M(bpdo)_3]^{2+}(M = Cu, Zn)$

Guo-li Zheng, Yin-Yan Li, Hua-Dong Guo, Shu-Yan Song and Hong-Jie Zhang*

Novel channel structures based on $[M(bpdo)_3]^{2+}$ and p-sulfonatocalix[4]arene nanocapsules have been established. These are sustained exclusively by charge-assisted $\pi \cdots \pi$ interactions and sorption experiments show the porous materials have selective guest sorption properties.



Call for Papers

Metallomics Integrated biometal science **Launching January 2009**

Metallomics: Integrated biometal science is a new peer-reviewed journal covering the research fields related to biometals. It is expected to be the core publication for the emerging metallomics community as they strive to fully understand the role of metals in biological, environmental and clinical systems.

The journal will publish a full mix of primary articles, communications and reviews. Papers published in Metallomics will benefit from wide exposure, with free online access to all content published during 2009 and 2010 giving maximum visibility to your research. The journal will maintain a strong conference presence, and receive extensive promotion to the wider scientific press.

Contact the Editor, Niamh O'Connor, at metallomics@rsc.org or visit the website for more details.



RSCPublishing

International Editorial Board members include:

Professor Joseph A. Caruso, University of Cincinnati and Metallomics Center of the Americas, US (Editorial Board Chair)

Professor Ariel Anbar, Arizona State University, US

Professor Emeritus Hiroki Haraguchi, Nagoya University, Japan

Professor Gary Hieftje, University of Indiana, Bloomington, US

Professor Ryszard Lobinski, CNRS UMR 5034, France and Warsaw University of Technology, Poland

Professor David Salt, Purdue University, US

Professor Emeritus Bibundhendra Sarkar, University of Toronto and

The Hospital for Sick Children, Canada

Professor Hongzhe Sun, University of Hong Kong, Hong Kong

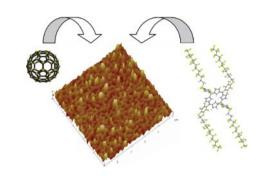
Submit your work now!

Supporting the **iSM**

Self-organization of a new fluorous porphyrin and C₆₀ films on indium-tin-oxide electrode

Alessandro Varotto, Louis Todaro, Mikki Vinodu, Jessica Koehne, Gang-yu Liu and Charles M. Drain*

Porphyrin fluorescence is quenched in self-organized thin films cast from a solution containing a Teflon® porphyrin and C_{60} , but neither does the hydrocarbon analogue form similar films nor is the fluorescence quenched to the same extent.

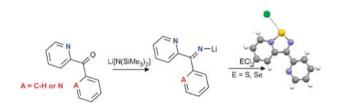


4924

Formation of N-bridgehead 1,2,5-thiadiazolium and selenadiazolium rings through an intramolecular cyclisation reaction

Catherine E. Bacon, Dana J. Eisler, Rebecca L. Melen and Jeremy M. Rawson*

Treatment of 2-pyridyl-N-lithioketimide derivatives with ECl₂ (E = S, Se) affords the fused N-bridgehead thia- and selenadiazolium cations in good yield through intramolecular coordination of the pyridyl N atom.



4927

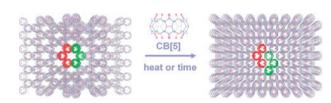
Single-crystal to single-crystal phase transition of cucurbit[5]uril hydrochloride hydrates: large water-filled channels transforming to layers of unusual stability

D. Bardelang,* K. A. Udachin, R. Anedda,

I. Moudrakovski, D. M. Leek.

J. A. Ripmeester* and C. I. Ratcliffe

Cucurbit[5]uril hydrochloride hydrate crystals with large water-filled channels are observed to transform to a highly stable layer structure via a single-crystal to single-crystal mechanism.




4930

Paramagnetic gold nanostructures for dual modal bioimaging and phototherapy of cancer cells

Yong Taik Lim, Mi Young Cho, Bang Sil Choi, Jung Min Lee and Bong Hyun Chung*

The authors synthesized paramagnetic gold nanostructures by combining the paramagnetism of gadolinium with the plasmonic properties of gold nanoparticles and used them for dual modal (MRI and optical) imaging and phototherapy of breast cancer cells.



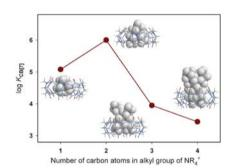
various substituents allowed (i) POCI₂ (ii) BF₃OEt₂ up to 92 % yield

A new synthesis of symmetric boraindacene (BODIPY) dyes

Liangxing Wu and Kevin Burgess*

BODIPY dyes were synthesized from pyrrole-2-carbaldehyde derivatives in high yields; this constitutes a new approach to this dye framework.

4936

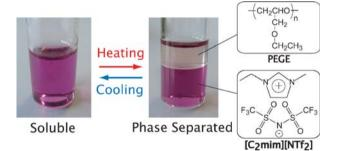


Encapsulation of charge-diffuse peralkylated onium cations in the cavity of cucurbit[7]uril

Antony D. St-Jacques, Ian W. Wyman and Donal H. Macartney*

Cucurbit[7]uril binds, with considerable size selectivity, NR_4^+ , PR_4^+ , and SR_3^+ cations (R = Me, Et, "Pr, "Bu), with the smaller guests inside its cavity, rather than at the carbonyl-lined portals.

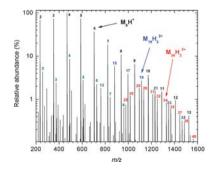
4939



LCST-type liquid-liquid phase separation behaviour of poly(ethylene oxide) derivatives in an ionic liquid

Ryohei Tsuda, Koichi Kodama, Takeshi Ueki, Hisashi Kokubo, Shin-ichiro Imabayashi and Masayoshi Watanabe*

We present a new series of polymer-ionic liquid solutions exhibiting LCST-type liquid-liquid phase separation behaviour, and reveal their phase behaviour and intermolecular interactions based on phase diagrams and NMR analysis.



Multiply protonated betaine clusters are stable in the gas

Linda Feketeová and Richard A. J. O'Hair*

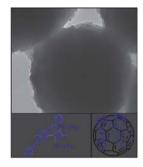
Multiply protonated clusters of betaine are formed via electrospray ionisation and fragment via competitive betaine neutral loss and charge separation; theoretical calculations suggest the $[M_n + 2H]^{2+}$ ions consist of a $[M_2 + 2H]^{2+}$ core based on the hydrogen bonded carboxylic acid dimer.



Cross-conjugated poly(p-phenylene) aided supramolecular self-organization of fullerene nanocrystallites

Muhammad Hanafiah Nurmawati. Parayil Kumaran Ajikumar, Lili Amanda Heng, Hairong Li and Suresh Valiyaveettil*

Significant structural control and characterization of nanocrystallite spheres from a hybrid of functionalized cross-conjugated poly(p-phenylene) and C_{60} are reported. Strong polymer and C_{60} s interactions were used to tailor aggregate size and dispersions.

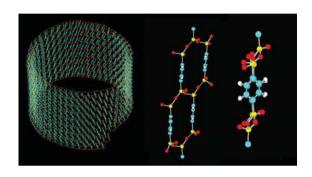


4948

Hybrid silica nanotubes with chiral walls

Yuanli Chen, Baozong Li, Xiaojian Wu, Xiulin Zhu, Masahiro Suzuki, Kenji Hanabusa and Yonggang Yang*

Hybrid silica nanotubes with chiral aromatic rings in the walls were prepared using self-assemblies of a low molecular weight amphiphile as a template.

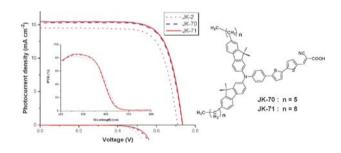


4951

Enhanced photovoltaic performance and long-term stability of quasi-solid-state dye-sensitized solar cells via molecular engineering

Sanghoon Kim, Duckhyun Kim, Hyunbong Choi, Moon-Sung Kang, Kihyung Song, Sang Ook Kang* and Jaejung Ko*

Organic dyes with long alkyl chains have been synthesized and demonstrated to be highly efficient sensitizers for liquid and quasi-solid-state solar cells, giving power conversion efficiencies of 8.31-8.39% and 7.03-7.31% under AM 1.5 G irradiation, respectively.

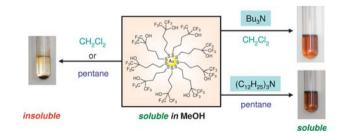


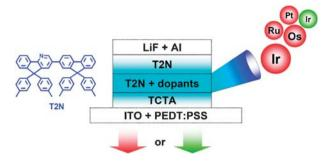
4954

Solubility switch of gold nanoparticles through hydrogen bond association

Daniela Vuluga, Julien Legros,* Benoit Crousse* and Danièle Bonnet-Delpon

Gold nanoparticles (AuNPs) coated with hexafluoroisopropanol moieties were prepared, and their surface was changed through simple hydrogen bond association with various amines, which allow orientation of the solubility of these AuNPs in determined organic solvents.





An electron-transporting host material compatible with diverse triplet emitters used for highly efficient red- and green-electrophosphorescent devices

Tsyr-Yuan Hwu, Tsung-Cheng Tsai, Wen-Yi Hung,* Sheng-Yuan Chang, Yun Chi,* Mei-Hsin Chen, Chih-I Wu, Ken-Tsung Wong* and Liang-Chen Chi

A bifluorene analogue, T2N, serves as both a host and an efficient electron-transporting material that is compatible with Ir, Ru, Os, and Pt containing red and Ir-based green phosphors for high-efficiency phosphorescent OLEDs.

4959

Convergent synthesis of 3-arm star polymers from RAFT-prepared poly(N,N-diethylacrylamide) via a thiol-ene click reaction

Justin W. Chan, Bing Yu, Charles E. Hoyle* and Andrew B. Lowe*

A novel convergent route to 3-arm star polymers is described that takes advantage of RAFT-synthesized homopolymers serving as masked macromolecular terminal thiol-containing materials capable of undergoing thiol-ene click reactions.

4962

(±)-Emmacin

(±)-Emmacin MIC_{50} (EMRSA 15) = 9 μ g ml⁻¹

MIC₅₀ (EMRSA 16) = 9 µg ml⁻¹ $IC_{50} (DfrB_{EMRSA16}) = 1.9 \mu g ml^{-1}$

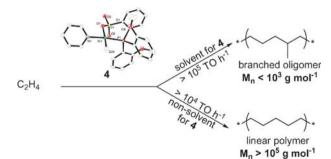
Scaffold identified using diversity-oriented synthesis

Identification of an anti-MRSA dihydrofolate reductase inhibitor from a diversity-oriented synthesis

Emma E. Wyatt, Warren R. J. D. Galloway, Gemma L. Thomas, Martin Welch, Olivier Loiseleur, Alleyn T. Plowright and David R. Spring*

Emmacin, an anti-MRSA agent, was discovered from a diversity-oriented synthesis, and represents a new structural sub-class of bacterial dihydrofolate reductase inhibitors.

4965



Control of molecular weight in Ni(II)-catalyzed polymerization via the reaction medium

Damien Guironnet, Thomas Rünzi, Inigo Göttker-Schnetmann and Stefan Mecking*

The reaction medium controls polymerization with highly active (κ^2 -P,O)-phosphinesulfonato nickel methyl complexes to afford polyethylenes ranging from low molecular weight (M_n) branched material to high molecular weight (M_n) strictly linear polymer.



Efficient copper-free Sonogashira coupling of aryl chlorides with palladium on charcoal

Anna Komáromi and Zoltán Novák*

Palladium on charcoal serves as an efficient and reusable solid supported catalyst for the Sonogashira coupling of aryl chlorides with terminal acetylenes in the presence of a bulky, electron-rich biphenyl type ligand (XPhos) without copper co-catalyst.

4971

Generation and reactivity of the dehydrotropylium- $\text{Co}_2(\text{CO})_6$ ion

Sheida Amiralaei and James R. Green*

Dehydrotropylium- $Co_2(CO)_6$ ion (2) has been generated by the Lewis acid mediated ionization of alcohol (3); it is attacked by relatively strong nucleophiles (N > 1), but undergoes a radical homocoupling in the presence of weak nucleophiles (N < 1).

7

4974

One-pot approach for the synthesis of *trans*-cyclopropyl compounds from aldehydes. Application to the synthesis of GPR40 receptor agonists

Michaël Davi and Hélène Lebel*


A novel multicatalytic one-pot process providing *trans*-cyclopropyl compounds from corresponding aldehydes has been developed and applied to the synthesis of GPR40 small molecule agonists.

4977

Mesoporous bismuth titanate with visible-light photocatalytic activity

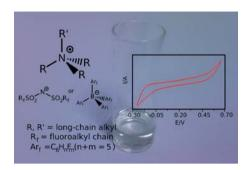
Lingdong Kong, Haihan Chen, Weiming Hua, Shicheng Zhang and Jianmin Chen*

Visible-light-driven mesoporous bismuth titanate photocatalyst with wormlike channels has been successfully prepared for the first time. This work will provide a new pathway to design and fabricate novel mesoporous materials.



COMMUNICATIONS

4980

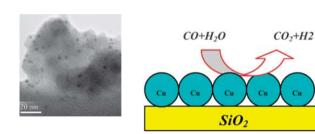


Immiscible electrolyte systems based on asymmetric hydrophobic room temperature ionic liquids

Andrew D. Ballantyne, Alan K. Brisdon* and Robert A. W. Dryfe*

By generating asymmetric tetraalkylammonium salts new hydrophobic room temperature ionic liquids suitable for liquid/liquid electrochemistry have been prepared; one of these has the largest electrochemical window observed to date for a biphasic room-temperature ionic liquid system.

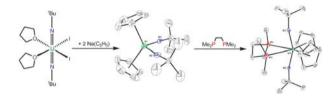
4983



Low-temperature water gas shift reaction on Cu/SiO₂ prepared by an atomic layer epitaxy technique

Ching-Shiun Chen,* Jarrn-Horng Lin and Tzn-Wen Lai The copper nanoparticles with diameters of 2.9 to 3.4 nm dispersed on a silica support showed surprisingly high activity for the water gas shift reaction, in comparison with 5.6 wt% Pt/SiO₂ and 10.3 wt% Cu/SiO₂.

4986

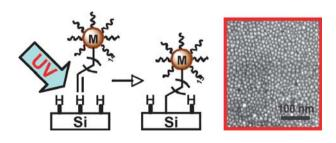


Synthesis and reactivity of bis(imido) uranium(vI) cyclopentadienyl complexes

Liam P. Spencer, Robyn L. Gdula, Trevor W. Hayton, Brian L. Scott and James M. Boncella*

The first structurally characterized bis(imido) uranium(vI)–C₅H₅ complexes have been synthesized and their reactivity towards several soft Lewis bases has been investigated.

4989



Facile synthesis, assembly, and immobilization of ordered arrays of monodisperse magnetic nanoparticles on silicon substrates

Gyu Leem, Andrew C. Jamison, Shishan Zhang, Dmitri Litvinov and T. Randall Lee*

This paper outlines the preparation of monodisperse MnFe₂O₄ nanoparticles modified with ω-alkenyl moieties, followed by deposition of the resulting surfactant-coated nanoparticles onto hydrogen-terminated silicon and covalent anchoring to the surface via UV-initiated bonding, creating a stable 2D array of monodisperse magnetic nanoparticles.

Drastic effect of bidentate phosphine ligands on Pd-catalyzed hydroarylation of ethyl propiolate: a simple route to arylbutadienes

Juzo Oyamada and Tsugio Kitamura*

A direct route to arylbutadienes was developed by using Pd catalysts with bidentate phosphine ligands.

Pd catalyst: Pd(dppe)(OAc)2, Pd(dppm)(OAc)2

4995

Formation of a stable dicarbenoid and an unsaturated $C_2P_2S_2$ ring from two-electron oxidation of the $[C(PPh_2S)_2]^{2-}$ dianion

Jari Konu and Tristram Chivers*

Two-electron oxidation of the $[C(PPh_2S)_2]^{2-}$ dianion with iodine afforded an unanticipated mixture of a dimeric Li–I carbenoid $[(Et_2O)(\mu-Li)][(\mu_4-Li)\{IC(PPh_2S)_2\}_2]$ with nonplanar carbon centers and a novel, unsaturated six-membered $C_2P_2S_2$ ring in $[(SPh_2P)_2C_2(PPh_2)_2S_2]$.

$$2 \operatorname{Li}_{2}[\operatorname{C}(\operatorname{PPh}_{2}\operatorname{S})_{2}] + 2 \operatorname{I}_{2}$$

$$-2 \operatorname{Lil} \qquad -4 \operatorname{Lil}$$

$$-4 \operatorname{Lil} \qquad -4 \operatorname{Lil}$$

$$-4 \operatorname{Lil} \qquad -4 \operatorname{Lil} \qquad$$

4998

Phosphine-catalyzed annulation of ethyl (arylimino)acetates: synthesis of highly functionalized oxoimidazolidines

Guang-Ning Ma, Fei-Jun Wang, Jun Gao and Min Shi*

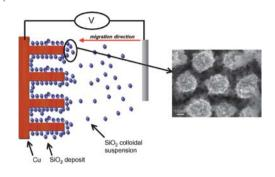
This paper describes an unexpected and novel nucleophilic phosphine-catalyzed annulation of ethyl (arylimino)acetates to give polysubstituted oxoimidazolidine derivatives in moderate to good yields from simple and easily available starting materials under mild conditions. In this reaction, the addition of methyl vinyl ketone (MVK) is essential to induce the formation of oxoimidazolidines.

5001

An improved method for the synthesis of zirconium (CCC-N-heterocyclic carbene) pincer complexes and applications in hydroamination

Joon Cho, T. Keith Hollis,* Theodore R. Helgert and Edward J. Valente*

Upon heating Zr(NMe₂)₄, 1,3-bis(N-butyl-imidazolium)benzene diiodide and toluene analytically pure Zr pincer complex was obtained, which was found to be an intramolecular hydroamination catalyst.

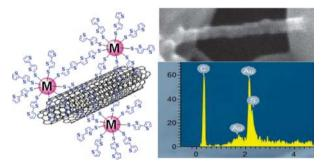


Electrophoretic silica-coating process on a nano-structured copper electrode

Laurent Bazin, Marie Gressier, Pierre-Louis Taberna. Marie-Joëlle Menu and Patrice Simon*

A copper nano-structure was successfully coated with a thin silica layer using EPD of a silica nanoparticle dispersion (10 nm). Functionalization of the silica nanoparticles' surface with an aminopropyl ligand switched its charge from negative to positive and thus allowed deposition on the cathode instead of the anode.

5007



Photopolymerization of metal nanoparticles on multiwall carbon nanotubes

Xichen Cai, Kelechi C. Anyaogu and Douglas C. Neckers* A facile method for the functionalization of multiwall carbon nanotubes (MWCNT) by photopolymerization of 5-mercapto-2,2'-bithiophene modified metal (Au or Ag) nanoparticles on the surface of MWCNT is developed.

5010



Direct growth of novel alloved PtAu nanodendrites

Jingpeng Wang, Dan F. Thomas and Aicheng Chen* A novel PtAu nanostructure, alloyed nanodendrites, has been synthesized via a reproducible single-step hydrothermal co-reduction of Pt and Au inorganic precursors and shows exceptionally high catalytic activity towards the electro-oxidation of formic acid.

5013



Copper-catalyzed three-component coupling of arynes, terminal alkynes and activated alkenes

Sivakolundu Bhuvaneswari, Masilamani Jeganmohan and Chien-Hong Cheng*

The three-component coupling of benzynes with terminal alkynes and activated alkenes in the presence of CuI, PCy3 and CsF in a 1:1 mixture of CH₃CN and THF at 50 °C for 5 h gave 1-alkyl-2-alkynylbenzenes in good to moderate yields.



Novel low-melting salts with donor-acceptor substituents as targets for second-order nonlinear optical applications

Zhi-Qiang Zhu, Shaoji Xiang, Qing-Yun Chen, Chaosen Chen, Zhuo Zeng, Yi-Ping Cui* and Ji-Chang Xiao*

We synthesized several novel low-melting ionic salts with donor-acceptor substituents and investigated their possible applications as second-order nonlinear optical materials.

5019

Synthesis of functionalised diarylmethanes via a cobalt-catalysed cross-coupling of arylzinc species with benzyl chlorides

Muriel Amatore and Corinne Gosmini*

A new cobalt-catalysed reductive coupling of aryl halides with benzyl chlorides is reported. A variety of diarylmethanes can be prepared in good to excellent yields under mild reaction conditions using CoBr₂ as catalyst and Zn dust.

R= H, Me FG= CO₂Et, CN, COMe, CF₃, CI, OMe, NMe₂ X= I, Br, Cl

Ar = 3,4-dinitrophenyl; $X = PF_6$ or NTf_2


5022

Heparin-cellulose-charcoal composites for drug detoxification prepared using room temperature ionic liquids

Tae-Joon Park, Sang-Hyun Lee, Trevor J. Simmons, Jeffrey G. Martin, Shaker A. Mousa, Elisaveta A. Snezhkova, Veronika V. Sarnatskaya, Vladimir G. Nikolaev* and Robert J. Linhardt*

Heparin-cellulose-charcoal composites prepared using RTILs enhance the biocompatibility and blood compatibility of activated charcoal beads while decreasing the size of their active pores.

FESEM images (A) uncoated charcoal (B) heparin-cellulose-charcoal composite



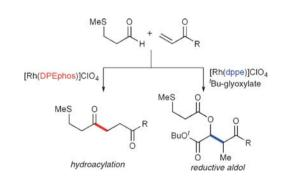


5025

Rhodium-catalysed hydroacylation or reductive aldol reactions: a ligand dependent switch of reactivity

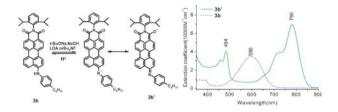
James D. Osborne and Michael C. Willis*

The pathway for the combination of enones and β-S-substituted aldehydes using Rh-catalysis can be switched between a hydroacylation reaction or a reductive aldol reaction by simple choice of the phosphine ligand. This catalyst controlled switch allows access to new ketone hydroacylation products; useful 1,4-diketone intermediates for the synthesis of N-, S- and O-heterocycles.



COMMUNICATIONS

5028




Amino-substituted rylene dicarboximides and their quinoidal charge delocalization after deprotonation

Zhihong Liu, Chen Li, Manfred Wagner, Yuri Avlasevich, Andreas Herrmann and Klaus Müllen*

A novel approach towards NIR absorption, including the deprotonation and subsequent quinoidal charge delocalization of amino-substituted rylene dicarboximides, is presented.

5031



Confined protein adsorption into nanopore arrays fabricated by colloidal-assisted polymer patterning

Grazia M. L. Messina, Cristina Satriano* and Giovanni Marletta

A combination of plasma surface modification of polymer thin films and colloidal nanosphere lithography was used to fabricate two-dimensional nanopore arrays as protein nanocontainers.

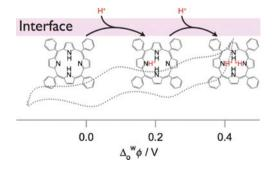
5034

Isolation, structure and fatty acid synthesis inhibitory activities of platensimycin B₁-B₃ from Streptomyces platensis

Chaowei Zhang, John Ondeyka, Deborah L. Zink, Bruce Burgess, Jun Wang and Sheo B. Singh*

Three platensimycin congeners with key modifications in the aromatic part of the molecule including a rare six-membered cyclic carbamate have been described. These structural variations validated the critical role played by platensimycin carboxylic acid (negative charge) in the biological activity.

5037



Evidence of tetraphenylporphyrin monoacids by ion-transfer voltammetry at polarized liquid|liquid interfaces

Bin Su, Fei Li, Raheleh Partovi-Nia, Claude Gros, Jean-Michel Barbe, Zdenek Samec and Hubert H. Girault*

We present a simple methodology to illustrate the existence of tetraphenylporphyrin monoacid based on ion-transfer voltammetry at a polarized water 1,2-dichloroethane interface and organic pK values are also estimated.

AUTHOR INDEX

Ajikumar, Parayil Kumaran, 4945 4912 Ali, Emril Mohamed, Amatore, Muriel, 5019 Amiralaei, Sheida, 4971 An, Zesheng, 4915 Anedda, R., 4927 Anyaogu, Kelechi C., 5007 Arrigo, Rosa, 4891 Avlasevich, Yuri, 5028 Bacon, Catherine E., 4924 Ballantyne, Andrew D., 4980 Barbe, Jean-Michel, 5037 Bardelang, D., 4927 Barlow, Stephen, 4915 Bazin, Laurent, 5004 Bhuvaneswari, Sivakolundu, 5013 Boncella, James M., 4986 Bonnet-Delpon, Danièle, 4954 Braunschweig, Adam B., 4888 Brisdon, Alan K., 4980 Burgess, Bruce, 5034 Burgess, Kevin, 4933 Cai, Xichen, 5007 Callan, John F., 4900 Chan, Justin W., 4959 Chang, Sheng-Yuan, 4956 Cheglakov, Zoya, 4888 Chen, Aicheng, 5010 Chen, Chaosen, 5016 Chen, Ching-Shiun, 4983 Chen, Haihan, 4977 Chen, Jianmin, 4977 Chen, Mei-Hsin, 4956 Chen, Qing-Yun, 5016 Chen, Yuanli, 4948 Cheng, Chien-Hong, 5013 Chi, Liang-Chen, 4956 Chi, Yun, 4956 Chivers, Tristram, 4995 Cho. Joon. 5001 Cho, Mi Young, 4930 Choi, Bang Sil, 4930 Choi, Hyunbong, 4951 Chung, Bong Hyun, 4930 Crousse, Benoit, 4954 Cui, Yi-Ping, 5016 Davi, Michaël, 4974 Drain, Charles M., 4921 Dryfe, Robert A. W., 4980 Durrant, James R., 4915 Eisler, Dana J., 4924 Eng, Mattias P., 4915 Fan, Chunhai, 4885 Feketeová, Linda, 4942 Fujioka, Mika, 4903 Fujiwara, Kenshu, 4906 Galloway, Warren R. J. D., 4962 Gao, En-Qing, 4894 Gao, Jun, 4998 Gdula, Robyn L., 4986

Geng, Fengxia, 4897 Girault, Hubert H., 5037 Gosmini, Corinne, 5019 Göttker-Schnetmann, Inigo. 4965 Green, James R., 4971 Gressier, Marie, 5004 Gros, Claude, 5037 Guironnet, Damien, 4965 Guo, Hua-Dong, 4918 Hanabusa, Kenji, 4948 Hävecker, Michael, 4891 Hayton, Trevor W., 4986 He, Shijiang, 4885 Helgert, Theodore R., 5001 Heng, Lili Amanda, 4945 Herrmann, Andreas, 5028 Hollis, T. Keith, 5001 Hoyle, Charles E., 4959 Hu, Linfeng, 4897 Hua, Weiming, 4977 Hung, Wen-Yi, 4956 Hwu, Tsyr-Yuan, 4956 Imabayashi, Shin-ichiro, 4939 Ishida, Miho Neide, 4909 Iurlo, Matteo, 4867 Iyi, Nobuo, 4897 Jamison, Andrew C., 4989 Jeganmohan, Masilamani, 5013 Jia, Qin-Xiang, 4894 Kabuto, Kuninobu, 4903 Kang, Moon-Sung, 4951 4951 Kang, Sang Ook, Katoono, Ryo, 4906 Kaur, Navneet, 4900 Kawai, Hidetoshi, 4906 Kim, Duckhyun, 4951 Kim, Sanghoon, 4951 Kitamura, Tsugio, 4992 Ko, Jaejung, 4951 Kodama, Koichi, 4939 Koehne, Jessica, 4921 Kokubo, Hisashi, 4939 Komáromi, Anna, 4968 Kong, Lingdong, 4977 Konu, Jari, 4995 Lai, Tzn-Wen, 4983 Lebel, Hélène, 4974 Lee, Jung Min, 4930 Lee, Sang-Hyun, 5022 Lee, T. Randall, 4989 Leek, D. M., 4927 Leem, Gyu, 4989 Legros, Julien, 4954 Li, Baozong, 4948 Li, Chen, 5028 Li, Di, 4885 Li, Fei, 5037 Li, Hairong, 4945 Li, Yin-Yan, 4918 Lim, Yong Taik, 4930 Lin, Jarrn-Horng, 4983

Linhardt, Robert J., 5022

Litvinov, Dmitri, 4989 Liu, Gang-yu, 4921 Liu, Zhihong, 5028 Loiseleur, Olivier, 4962 Long, Yitao, 4885 Lowe, Andrew B., 4959 Ma, Guang-Ning, 4998 Ma, Renzhi, 4897 Macartney, Donal H., 4936 Marcaccio, Massimo, 4867 Marder, Seth R., 4915 Marletta, Giovanni, 5031 Martin, Jeffrey G., 5022 Mecking, Stefan, 4965 Melen, Rebecca L., 4924 Menu, Marie-Joëlle, 5004 Messina, Grazia M. L., 5031 Moudrakovski, I., 4927 Mousa, Shaker A., Müllen, Klaus, 5028 Mulrooney, Ray C., 4900 Murakami, Teiichi, 4909 Neckers, Douglas C., 5007 Nikolaev, Vladimir G., 5022 Niwa, Osamu, 4909 Novák, Zoltán, 4968 Nurmawati, Muhammad Hanafiah, 4945 Omata, Kenji, 4903 Ondeyka, John, 5034 O'Hair, Richard A. J., 4942 Osborne, James D., 5025 Oyamada, Juzo, 4992 Ozawa, Tadashi C., 4897 Paolucci, Demis, 4867 Paolucci, Francesco, 4867 Park, Tae-Joon, 5022 Partovi-Nia, Raheleh, 5037 Plowright, Alleyn T., 4962 Pregosin, Paul S., 4875 Ratcliffe, C. I., 4927 Rawson, Jeremy M., 4924 Ripmeester, J. A., 4927 Rünzi, Thomas, 4965 Samec, Zdenek, 5037 Sarnatskaya, Veronika V., 5022 Sasaki, Takayoshi, 4897 Sasaki, Yoichi, 4903 Sato, Yukari, 4909 Satriano, Cristina, 5031 Schlögl, Robert, 4891 Scott, Brian L., 4986 Shi, Min, 4998 Shoaee, Safa, 4915 Simmons, Trevor J., 5022 Simon, Patrice, 5004 Singh, Narinder, 4900 Singh, Sheo B., 5034 Snezhkova, Elisaveta A., 5022 Song, Kihyung, 4951 Song, Shiping, 4885 Song, Shu-Yan, 4918

Spencer, Liam P., 4986 Spring, David R., 4962 St-Jacques, Antony D., 4936 Su, Bin, 5037 Su, Dang Sheng, 4891 Suzuki, Masahiro, 4948 Suzuki, Takanori, 4906 Taberna, Pierre-Louis, 5004 Tanaka, Mutsuo, 4909 Thomas, Dan F., 5010 Thomas, Gemma L., 4962 Todaro, Louis, 4921 Tsai, Tsung-Cheng, 4956 Tsuda, Ryohei, 4939 Udachin, K. A., 4927 Ueki, Takeshi, 4939 Valente, Edward J., 5001 Valiyaveettil, Suresh, 4945 Varotto, Alessandro, 4921 Vinodu, Mikki, 4921 Vuluga, Daniela, 4954 Wagner, Manfred, 5028 Wang, Fei-Jun, 4998 Wang, Jingpeng, 5010 Wang, Jun, 5034 Wang, Lihua, 4885 Wang, Qing-Lun, 4894 Wang, Yan-Qin, 4894 Watanabe, Masayoshi, 4939 Weizmann, Yossi, 4888 Welch, Martin, 4962 Willis, Michael C., 5025 Willner, Itamar, 4888 Wilner, Ofer I., 4888 Wong, Ken-Tsung, 4956 Wong, Mark Kei Fong, Wu, Chih-I, 4956 Wu, Liangxing, 4933 Wu, Xiaojian, 4948 Wyatt, Emma E., 4962 Wyman, Ian W., 4936 Xiang, Shaoji, 5016 Xiao, Ji-Chang, 5016 Yang, Yonggang, 4948 Ying, Jackie Y., 4912 Yoshioka, Kyoko, 4909 Yu, Bing, 4959 Yu, Hsiao-hua, 4912 Yue, Qi, 4894 Zeng, Zhuo, 5016 Zhang, Chaowei, 5034 Zhang, Hong-Jie, 4918 Zhang, Shicheng, 4977 Zhang, Shishan, 4989 Zhang, Xuan, 4915 Zheng, Guo-li, 4918 Zhu, Changfeng, 4885 Zhu, Xiulin, 4948 Zhu, Zhi-Qiang, 5016 Zink, Deborah L., 5034

FREE E-MAIL ALERTS AND RSS FEEDS

Contents lists in advance of publication are available on the web via www.rsc.org/chemcomm – or take advantage of our free e-mail alerting service (www.rsc.org/ej_alert) to receive notification each time a new list becomes available.

Try our RSS feeds for up-to-the-minute news of the latest research. By setting up RSS feeds, preferably using feed reader software, you can be alerted to the latest Advance Articles published on the RSC web site. Visit www.rsc.org/publishing/ technology/rss.asp for details.

ADVANCE ARTICLES AND ELECTRONIC JOURNAL

Free site-wide access to Advance Articles and the electronic form of this journal is provided with a full-rate institutional subscription. See www.rsc.org/ejs for more information.

* Indicates the author for correspondence: see article for details.

Electronic supplementary information (ESI) is available *via* the online article (see http://www.rsc.org/esi for general information about ESI).

Get straight to the point









Keep track of the latest developments from across the chemical sciences with succinct newsworthy accounts

Online access to Chemical Technology, Chemical Science and Chemical Biology is completely free. With Research highlights showcasing articles published across the breadth of RSC journals, *Instant insights* offering whirlwind tours of exciting research areas and leading scientists sharing their opinions in specialist *Interviews*, the magazines are an essential tool for scientists wishing to stay on top of the news and developments in their field and related areas. And all journal articles covered in the news magazines have free online access for a period of eight weeks. Go online now to find out more!

RSCPublishing

www.rsc.org/journals